

The Parents' Guide to Google Classroom

What is Google Classroom?

Think of Google Classroom (GC) as your child's digital link to learning.

Teachers use GC to share assignments, homework, newsletters, and much more with students AND parents!

Google

Your child was provided with a secure login and password that is unique to them.

Check with his/her teacher to obtain this information.



Click on the <u>Google</u> <u>Chrome</u>browser icon.



Type <u>www.google.com</u> into your web address bar.

			S		x
lipart C	Click on Sign in.	☆ 自 子 Math V	vs 🔀 NC M	က် 🧿 lath Tasks	II
L	Olicit on orginin.	Smail Im	ages	Sign i	in

3)

Click on <u>SIGN IN</u> in the upper right hand corner of the browser window.

Google	
Hi Tanya	
bratton@opsb.info	~
Enter your password	
Forgot password?	NEXT
Click on Next	

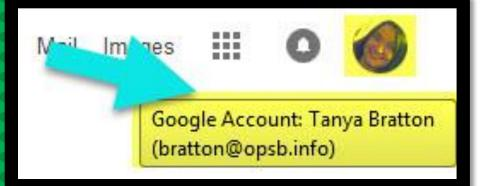
Type in your child's Arlington Email address & click "next."

Make sure it ends with **@acsdny.org**

Hi Tanya bratton@opsb.info	~
Enter your password	
Forgot password?	NEXT
Click on Next	



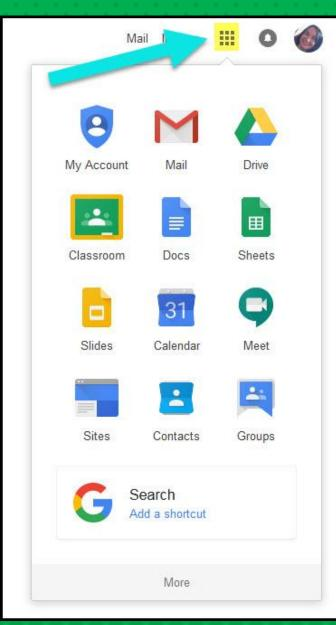
Their password is s0 and then their "lunch number".



NOW YOU'LL SEE that you are signed in to your Google Apps for Education account!



Click on the 9 squares (Waffle/Rubik's Cube) icon in the top right hand corner to see the Google Suite of Products!

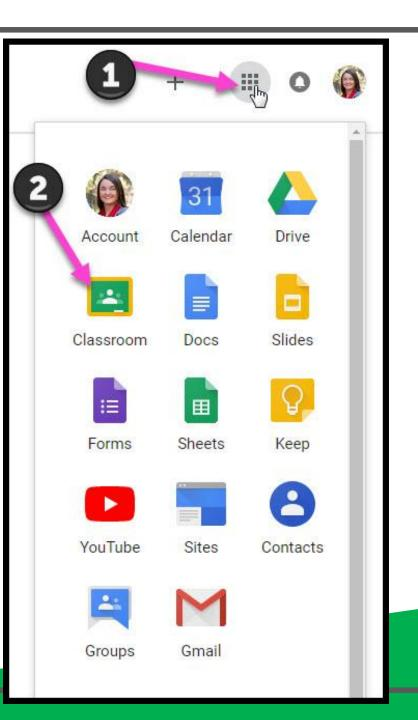




Navigating Classroom



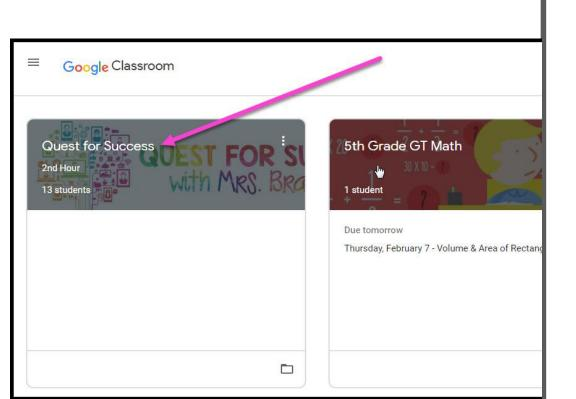
Click on the waffle button and then the Google Classroom icon.



Navigating Classroom

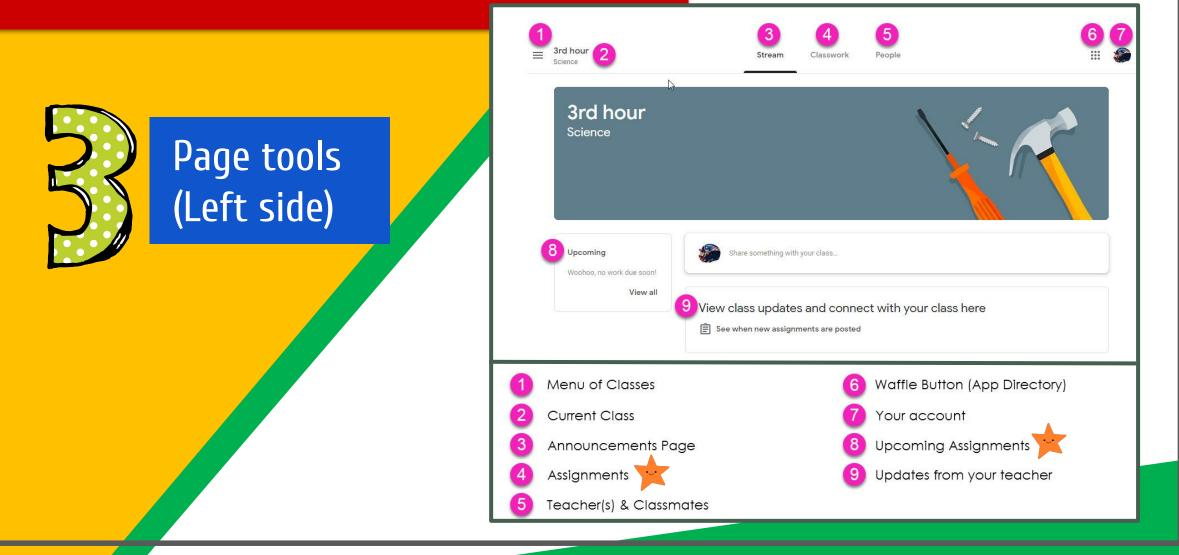


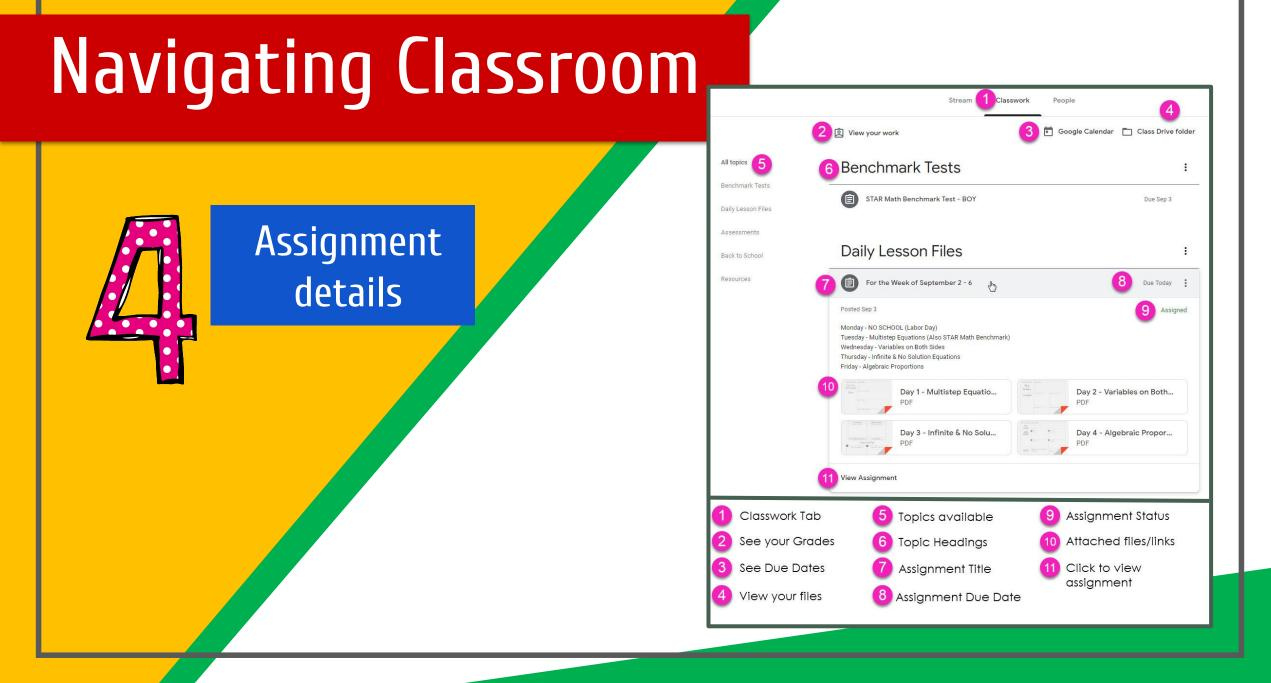
Click on the class you wish to view.



Navigating Classroom

- High Interest for Parents







GOOGLE APPS allow you to edit Google assignments from any device that is connected to the internet!





OUESTIONS?



Slide Templates from slidehood.com & SlidesCarnival. Presentation created by Tanya Bratton, M. Ed.